

MONTHLY MEMBERSHIP PROGRESS REPORT

District 8 I

Results as of: 05/31/2019

GMT CA



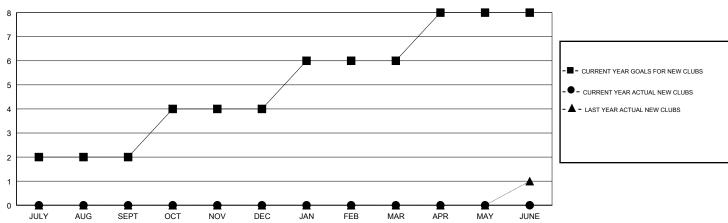
GREGORY GILLIAM


LOCATION LOUISIANA

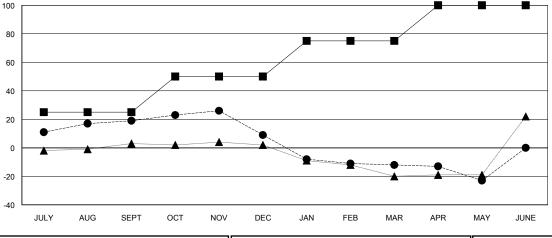
Clubs			
RESULTS FOR 2018-2019			
QUARTER	NEW CLUB GOAL	NEW CLUBS	DROPPED CLUBS
JULY/AUG/SEPT	2	0	0
OCT/NOV/DEC	2	0	0
JAN/FEB/MAR	2	0	0
APR/MAY/JUNE	2	0	0

Members			
RESULTS FOR 2018-2019			
QUARTER	MEMBER GROWTH NET GOAL	MEMBER GROWTH ACTUAL	DROPPED MEMBERS ACTUAL (including transfers)
JULY/AUG/SEPT	25	35	16
OCT/NOV/DEC	25	13	23
JAN/FEB/MAR	25	9	30
APR/MAY/JUNE	25	9	20

GOALS AND ACTUAL NEW CLUBS CUMULATIVE







<u> </u>	
-■- MEMBER GROWTH NET GOAL	
- ● - MEMBER GROWTH ACTUAL	
- ▲ - LAST YEAR MEMBERSHIP ACTUAL	

DROPPED CLUBS: 0	
DROPPED MEMBERS	
DECEASED	7
CLUB CANCELLED	0
OTHER	82
TOTAL	89

13 CLUBS OF 27 ADDED 1 OR MORE	GENDER DIST	RIBUTION
NEW MEMBERS	MALE	456
	FEMALE	205
	Women Percentaç	ge Fiscal Year G

	women Percentage Fiscal Year Go
CLICK HERE FOR CUMULATIVE	TOTAL FAMILY UNIT MEMBERS
MEMBERSHIP DATA	EAMILY MEMBERO BAYING HALE

TOTAL FAMILY UNIT MEMBERS	49
FAMILY MEMBERS PAYING HALF DUES	25

456 (68.99%)

205 (31.01%)